

GOVERNMENT OF ANGUILLA Anguilla Statistics Department

Tourism Statistics Summary – February 2013

OVERVIEW

Winter international visitor arrivals; both tourists and excursionists for February 2013 increased 10.1% compared to the same period last year, with arrivals totalling 14,705 visitors.

Tourist arrivals were up 0.7% and excursionist arrivals 19.7% when comparing February 2012 and 2013.

1.7% of arrivals were represented by business travellers and the other 98.3% for vacation.

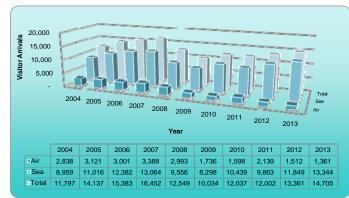


Figure 1: Visitor Arrivals, February 2004-2013

PASSENGER MOVEMENT

Passenger arrivals (including both residents and visitors) were up 1.1% from February's 2012 figure, totalling 20,662 passengers for the month.

February arrivals at the seaports saw inward passengers of 18,874 (91.3%).Of which, 15,829 passengers (83.9%) entered at the Blowing Point terminal and 3,045 (16.1%) arrived at the Sandy Ground port. 1,788(8.7%) passengers came into Anguilla via the Clayton J. Lloyd International Airport.

Passenger departures for the period decreased 2.1% relative to the same period in 2012, to 20,118 outbound passengers.

90.6% of the passengers departed Anguilla via the seaports. Of which 15,279 passengers (83.8%) left though the Blowing Point terminal and 2,944 passengers (16.2%) made their exit from the Sandy Ground port. The Clayton J. Lloyd International Airport facilitated 9.4% (1,895) of the departures from Anguilla.

TOURIST (Stay- Over Visitors)

 \mathcal{F} ebruary tourists or stay over visitor arrivals to Anguilla was up 0.7% from the same period 2012 with 6,809 arrivals. Anguilla tourist arrivals in February have steadily increased since 2010 after its 23.5% decline in 2009 over the February 2008 figure.

Feb	2008	2009	2010	2011	2012	2013
Arrivals	7,177	5,489	5,892	6,463	6,762	6,809
% chg		-23.5%	7.3%	9.7%	4.6%	0.7%
Diff.		(1,688)	403	571	299	47

Anguilla's tourist arrivals by sea held a share of 80.9% and 19.1% by air.

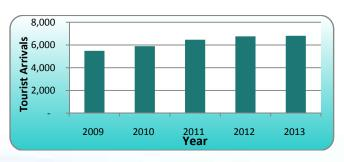


Figure 2: Tourist Arrivals, February 2009–2013

TOURIST (Stay- Over Visitors) continued

 $\mathcal{T}_{ ext{he}}$ average intended length of stay of tourists in Anguilla was 7.6 days down from 7.8 days for the same period last year. The largest slice of tourists, represented half (50.0%) spent 4-7 days in Anguilla. 23.8% of tourists wished to spend 8-15 days, followed by 18.1% indicating 1-3 days, 3.2% for 16-22 and 4.8% stayed for 23 or more days.

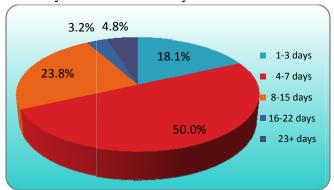


Figure 3: Tourist Arrivals by Length of Stay, February 2013

Anguilla source markets showed increases within 4 and declines within 6 markets, with the largest increase occuring in the Dutch West Indies market of 25.8% followed by the major source market USA with 3.4%. The largest decline was experienced by the 'Other' source markets with a decline of 39.1% followed by 19.5% in the German market.



Figure 4: Tourist Arrivals by Country of Residence, February 2012 and 2013

EXCURSIONIST (Day Trippers)

 $\mathcal{E}_{ ext{xcursionist}}$ arrivalsfor February 2013recorded more arrivals over the same period in 2012. Records showed a 19.7% increase to 7,896 day trippers. 99.3% of excursionists entered Anguilla at the seaports. 61.6% of which came in at the Blowing Point terminal and 38.4% at Sandy Ground. 0.7% entered at the Clayton J. Lloyd Airport.

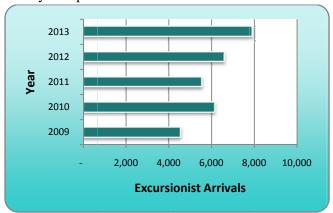


Figure 5: Excursionist Arrivals, February 2009–2013

Day trippers to Anguilla showed growth in many of the marketsfor the period. The largest increase was in arrivals of Caribbean residents, by 56.1%; followed by 44.6% by the 'Other' source markets this month. The only decline came in the Italian market with 56.1%. Anguilla major source market the USA market which holds a share of 43.2% of this excursionists' market

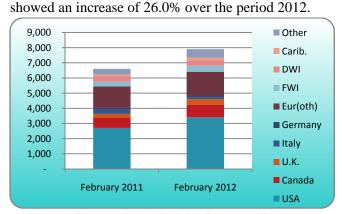


Figure 6:Excursionist Arrivals by Country of Residence, **February 2012 and 2013**

This report, along with other Tourism Data, is available at the Government of Anguilla Statistics Department's website: http://gov.ai/statistics/tourism.htm

ANGUILLA STATISTICS DEPARTMENT OLD COURT HOUSE BUILDING P.O.BOX 60 | THE VALLEY | ANGUILLA **BRITISH WEST INDIES** Telephone: +(264) 497-5731 | Fax: +(264) 497-3986 Email:statistics@gov.ai